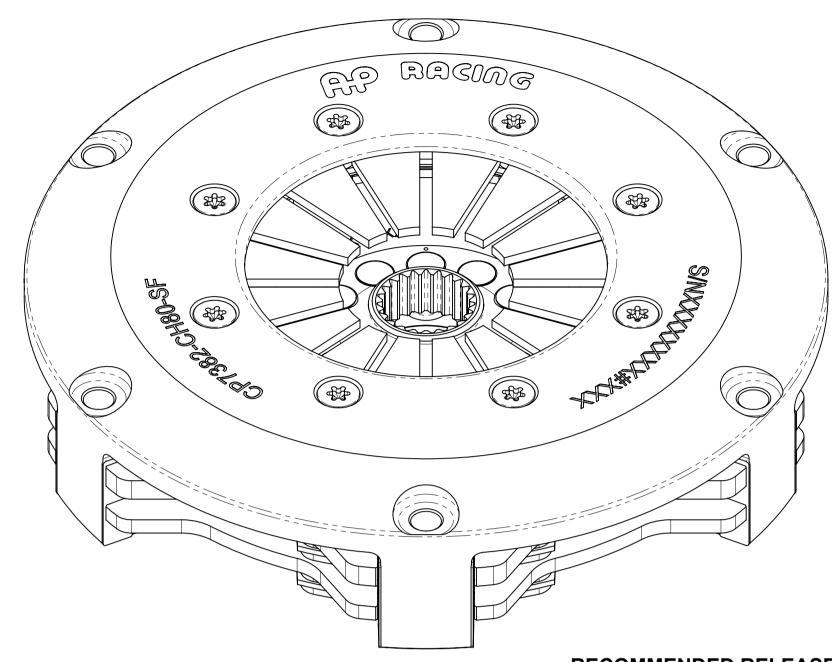
THIS DRAWING IS CONFIDENTIAL AND IS SUPPLIED ON THE EXPRESS CONDITION THAT IT SHALL NOT BE LOANED OR COPIED OR DISCLOSED TO ANY OTHER PERSON OR USED FOR ANY OTHER PURPOSE WITHOUT THE WRITTEN CONSENT OF AP RACING LTD.

## CP7382, Ø184mm (7.25") SINTERED CLUTCH ASSEMBLY

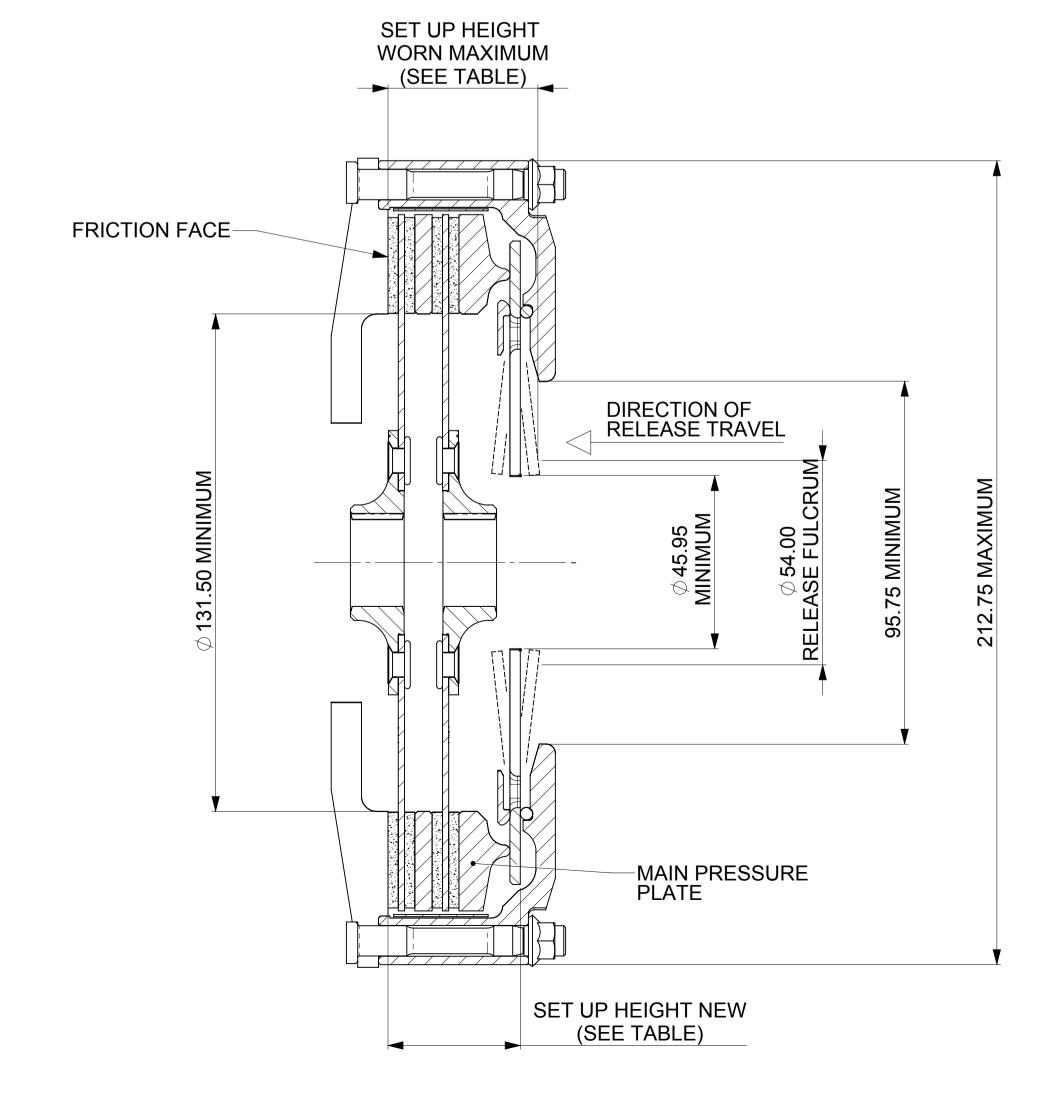


## **RECOMMENDED RELEASE BEARING:**

STEEL CAGED, ROUND NOSED BALL TYPE BEARING TO BE FREE OF SPRING FINGERS WHEN CLUTCH IS FULLY ENGAGED.

CP3457-2 STANDARD RELEASE BEARING (OUTER RACE ROTATES) CP3457-6 HIGH SPEED RELEASE BEARING (INNER RACE ROTATES).

RELEASE TRAVEL TO BE LIMITED TO 5.50mm MAXIMUM



MAXIMUM DYNAMIC TORQUE CA	APACITY				
(Nm)	644	426	266		
(ft.lb)	475	314	196		
RELEASE LOAD					
Max. Peak New (N)	4400	3300	2200		
Max. Peak Worn (N)	3500	2400	1600		
WEAR IN (See Note)	0.75	0.75	0.75		
Set Up Height New	37.01	37.66	36.92		
	34.64	35.29	34.55		
Set Up Height Worn - MAX	39.68	40.34	39.59		
(Set Up Height is calculated from t	he flywheel fri	iction face.)		1	
Release Ratio	3.42	3.42	3.42		
Estimated Assembly Mass (Inc. Hu	In with Ctool N	Asia Drass	ura Diata) =	0.70 Km	

PERFORMANCE SUFFIX	СН	ОН	NH		
For Reference					
Diaphragm Spring Rate	CRV	ORA	GRN		
Clutch Ratio	HiR	HiR	HiR		

MATERIAL	DRIVE PLATE	DRIVE PLATE	
SUFFIX	MATERIAL	THICKNESS	
80	CERAMETALLIC	7.11mm	

FLYWHEEL TYPE						
	SUFFIX	COMMENTS				
FLAT FLYWHEEL	FF	N/A				
STEPPED FLYWHEEL	SF	FOR INSTALLATION DATA SEE SHEET 2				

Sample AP Racing Part No.

CP7382-CH80-SF

			_		R	•
	п	•	_	•	_	п
	•		_	_		

THIS CLUTCH HAS BEEN DESIGNED FOR THE WEAR IN INDICATED ABOVE,

DRIVEN PLATE THICKNESS NEW: 7.15mm MAX

DRIVEN PLATE THICKNESS WORN: 6.32mm MIN

DRIVEN PLATES - SEE SHEET 2								
TYPICAL DRIVEN PLATE SIZES - CONTACT AP RACING FOR OTHERS AVAILABLE								
SPLINE	3 PADDLE (CP8300 TYPE)	4 PADDLE (CP8400 TYPE)	6 PADDLE (CP8600 TYPE)	ORGANIC (CP5386 TYPE)				
1" X 23T	CP8300-A036H	CP8400-A036H	CP8600-A036H	CP5386-10				
7/8" x 20T	CP8300-A026	CP8400-A026	CP8600-A026	CP5386-12				
1 5/32" x 26T	CP8300-A040	CP8400-A040	CP8600-A040	N/A				
29.0 x10T	CP8300-A008	CP8400-A008	CP8600-A008	CP5386-15				
TYPICAL INERTIA (Kgm²)	0.0008	0.0010	0.0015	0.0012				

**AP Racing** Wheler Road Coventry CV3 4LB

Tel: +44 (0) 24 7663 9595 Fax: +44 (0) 24 7663 9559

© ,	AP Racing Ltd	d. 2014	e-mail: engineering@apraci Web site: http://www.apraci				
ue .	Alterations					Initials	 
Issue No.	Date & No.	Particulars				Ξ	•
			RECORDS F CHIVE COPY	PRE	'13		
7	07/10/14 C4778		G UPDATED TO IT STANDARD		#	DCB	
		MEASUF FACE NO CH ASSE 37.01 WA 37.05, 39 OH ASSE 37.66 WA 37.77, 40	AS 39.95, 34.64 W 0.68 WAS 42.97 <u>EMBLY:</u> AS 40.70, 35.29 W 0.34 WAS 43.72	TON TEP) 'AS			ŀ
			<u>-MBLY:</u> \S 40.49, 34.55 W .59 WAS 43.51.	'AS			
8	26/07/19	PICTORI DRIVEN	AL UPDATE TO PLATES		#	ВЈР	J

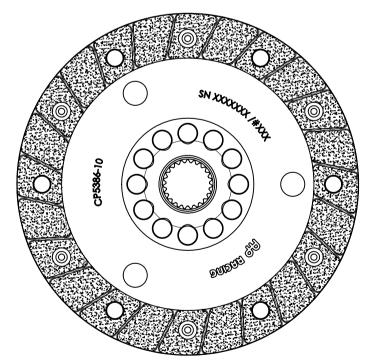
SHEET 1 OF 2 SCALE 1:1 DAVID CONSTABLE-BERRY

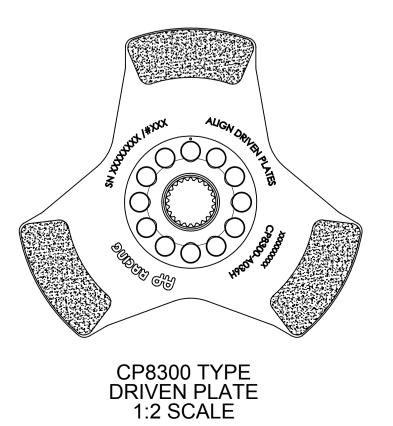
DERIVED FROM CP7972

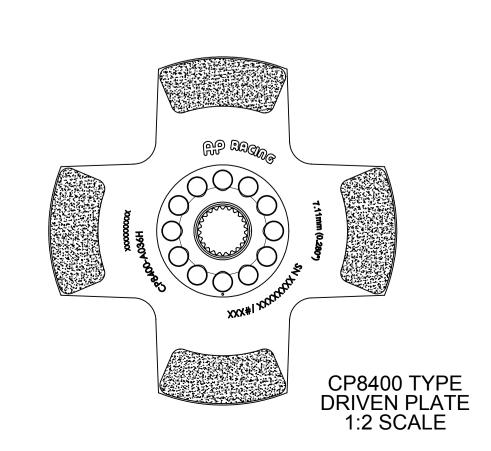
TITLE

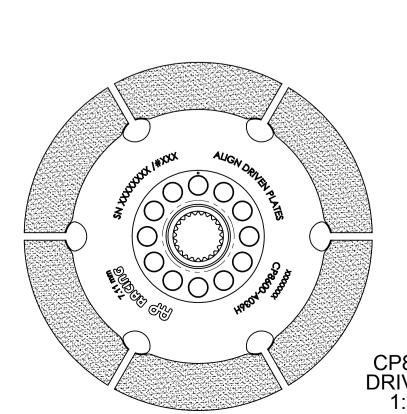
Ø184 (7.25") TWIN PLATE **CLUTCH INSTALLATION** 

DRG NO. | CP7382-1CD









# 2.54 2.46

CP8600 TYPE DRIVEN PLATE 1:2 SCALE

# R0.75 MAXIMUM

**RECOMMENDED CLUTCH MOUNTING:** 

(FOR ALL TYPES OF ASSEMBLY) M8 x 1.0, CP4702 FAMILY STUD AND K-LOCK NUT. TIGHTENING TORQUE: 19Nm (14 ft.lb)

LENGTH OF STUD REQUIRED TO BE CALCULATED THUS:

STUD LENGTH = DIMENSIONS 'C' + 'F' + NUT

THIS CALCULATED LENGTH TO BE ROUNDED UP TO THE NEXT AVAILABLE STANDARD STUD LENGTH.

SUGGESTED FLYWHEEL MATERIAL:

0.35/0.45% CARBON STEEL. BRINELL 200 MIN. OR SUITABLE MATERIAL FOR HIGH RPM. FRICTION FACE TO BE FINE TURNED AND GROUND SMOOTH AND FLAT. RUN OUT AT R77.2, ≤0.08 WHEN ASSEMBLED TO CRANKSHAFT.

SCALE 1:1

APPROVED

TITLE

DERIVED FROM CP7972

DRG NO. | CP7382-1CD

SHEET 2 OF 2

DAVID CONSTABLE-BERRY

Ø184 (7.25") TWIN PLATE

**CLUTCH INSTALLATION**